



Product designation			RF38 Motor protection
Product type designation			relay
General characteristics			
Number of poles		nr.	3
Overvoltage category			
Pollution degree			3
Frontal IP degree			IP20
Type of release			Thermal
Protection fuse			
	gG (IEC)	А	4
	aM (IEC)	А	2
	RK5 (UL)	A	3
Phase failure detection			Yes
Reset mode			manual or automatic
Power circuit characteristics			
Rated insulation voltage Ui IEC/EN		V	690
Rated impulse withstand voltage Uimp		kV	6
Rated operational voltage		V	690
Operational frequency			
	min	Hz	0
	max	Hz	400
Operational current le			
	Operational current min	А	0.63
	Operational current max	А	1
Tripping class			10A
Test Button			yes
Trip indicator			yes
Terminals			
	type		screw and
	.)		washer
	screw		M4
	width	mm	12.6
	tool		Phillips 2
Tightening torque for terminals			0
	min	Nm	2
	Max	Nm	2.5
	min	Ibin	1.5
	max	Ibin	1.8
Conductor section	AWG/kcmil max		8
Auxiliary circuit characteristics			
Auxiliary contacts			
	NO	nr.	1

RF380100



	NO		4
	NC	nr.	1
Auxiliary Rated insulation voltage Ui IEC/EN		V	690
Auxiliary Rated impulse withstand voltage Uimp		kV	6
Auxiliary Rated operational voltage		V	690
Operating current AC15			
	24V	Α	3
	120V	Α	3
	240V	А	1.5
	380V	Α	0.95
	480V	А	0.75
	500V	А	0.72
	600V	А	0.6
Operating current DC13			
	125V	А	0.11
	600V	A	0.22
IEC Conventional free air thermal current Ith	0001	A	10
		A	10
Terminals			
	Auxiliary circuit type		screw and
			washer
	Auxiliary circuit screw		M3,5
	Auxiliary circuit width	mm	8
	Auxiliary circuit tool		Phillips 2
Conductor section			
	Auxiliary circuit Flexible w/o lug max	mm²	2.5
	Auxiliary circut Flexible c/w lug max	mm²	2.5
Tightening torque for terminals			
	Auxiliary circuit min	Nm	0.8
	Auxiliary circuit max	Nm	1
	Auxiliary circuit min	Ibin	0.59
	Auxiliary circuit max	Ibin	0.74
UL/CSA and IEC/EN 60947-5-1 designation			B600-R300
Ambient conditions			Beee Reee
Operating temperature			
operating temperature		°C	-25
	min	°C °C	-25
	max	°C	60
Storage temperature			
	min	°C	-50
-	max	°C	70
Compensation temperature			
	min	°C	-20
	max	°C	60
Max altitude		m	3000
Mechanical features			
Operating position			
	normal		Vertical plan
	allowable		±30°
Weight		g	160
UL technical data		3	
Full-load current (FLA) for three-phase AC motor			
	at 480V	А	1
			1
Dimonsiono	at 600V	A	1
Dimensions			

RF380100



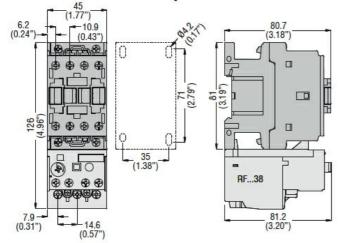
BF00 A... BF09 A... - BF12 A... - BF18 A... - BF25 A... three poles with

RF...38 thermal overload relay

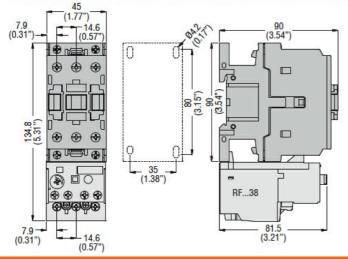
OV

ENERGY AND AUTOMATION

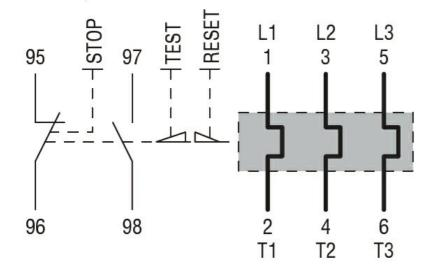
electric



BF26 00A... - BF32 00A... - BF38 00A... three poles with RF...38 thermal overload relay



Wiring diagrams



Certifications and compliance

Compliance

CSA C22.2 n° 14 IEC/EN 60947-1 IEC/EN 60947-4-1



	UL508
Certifications	
	CCC
	cULus
	EAC